

## MONTHLY MEMBERSHIP PROGRESS REPORT

District 410 D

Results as of: 11/30/2017

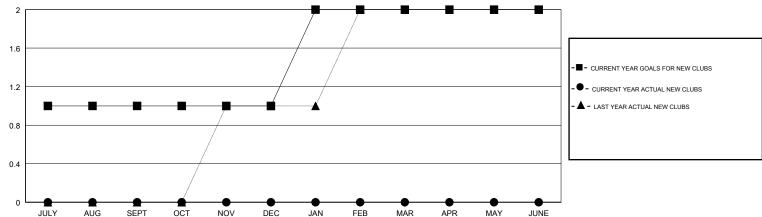
## MT: RASHMI KOOVERJEE

## LOCATION REP OF SOUTH AFRICA

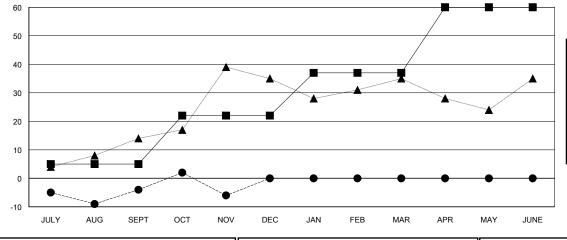
GMT CA


Clubs  RESULTS FOR 2017-2018				Members			
				RESULTS FOR 2017-2018			
QUARTER	NEW CLUB GOAL	NEW CLUBS	DROPPED CLUBS	QUARTER	MEMBER GROWTH NET GOAL	MEMBER GROWTH ACTUAL	DROPPED MEMBERS ACTUAL (including transfers)
JULY/AUG/SEPT	1	0	0	JULY/AUG/SEPT	5	12	15
OCT/NOV/DEC	0	0	0	OCT/NOV/DEC	17	11	13
JAN/FEB/MAR	1	0	0	JAN/FEB/MAR	15	0	0
APR/MAY/JUNE	0	0	0	APR/MAY/JUNE	23	0	0











DROPPED CLUBS: 0	
DROPPED MEMBERS	
DECEASED	2
CLUB CANCELLED	0
OTHER	26
TOTAL	28

8 CLUBS OF 31 ADDED 1 OR MORE	
NEW MEMBERS	
NEW MEMBERS	

MALE	220 (60.11%)		
FEMALE	146 (39.89%)		
Women Percentage Fiscal Year Goal: 40%			
TOTAL FAMILY UNIT MEMBI	ERS	119	
TOTAL FAMILY UNIT MEMBI	ERS	119	
TOTAL FAMILY UNIT MEMBI		119 63	

**GENDER DISTRIBUTION** 

CLICK HERE FOR CUMULATIVE

MEMBERSHIP DATA